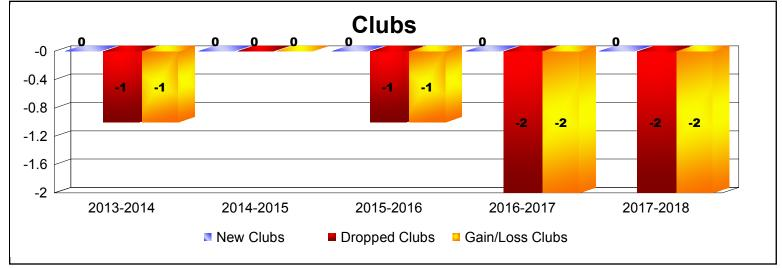
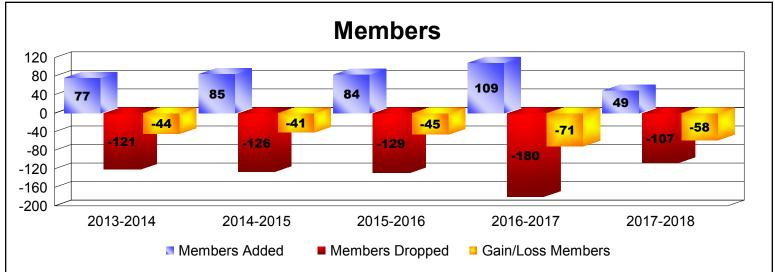
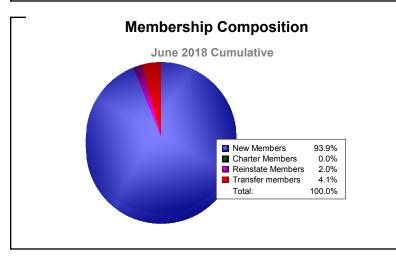
District 107 G

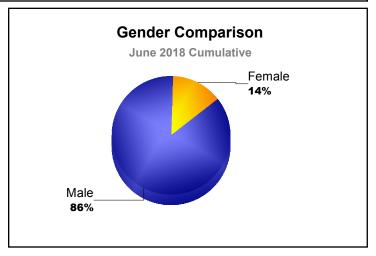
As of June 2018 Cumulative

| Year | New Clubs | Dropped Clubs | Gain/ Loss Clubs | New Members | Charter Members | Reinstate Members | Transfer Members | Total Member Added | Total Members Dropped | Gain/ Loss Members |
|-----------|--------------|------------------|------------------------|----------------|--------------------|----------------------|---------------------|--------------------------|-----------------------------|--------------------------|
| 2013-2014 | 0 | -1 | -1 | 71 | 0 | 2 | 4 | 77 | -121 | -44 |
| 2014-2015 | 0 | 0 | 0 | 78 | 0 | 2 | 5 | 85 | -126 | -41 |
| 2015-2016 | 0 | -1 | -1 | 66 | 1 | 3 | 14 | 84 | -129 | -45 |
| 2016-2017 | 0 | -2 | -2 | 70 | 4 | 2 | 33 | 109 | -180 | -71 |
| 2017-2018 | 0 | -2 | -2 | 46 | 0 | 1 | 2 | 49 | -107 | -58 |
| Average | 0 | -1 | -1 | 66 | 1 | 2 | 12 | 81 | -133 | -52 |









MBR0065 Page 1 of 1 8/27/2018 9:22:20AM